- 1 Title: Exploring athlete pain assessment experiences and priorities; A two-part qualitative series of
- 2 athlete and physiotherapist interactions.
- 3 Part One. "Gauging and discerning" Athlete & physiotherapist pain assessment experiences and
- 4 interactions.
- 5
- 6 Authors
- 7 Ciarán Purcell<sup>1,2,3,4,5,6</sup> Caoimhe Barry Walsh<sup>3</sup> Garett Van Oirschot<sup>1,2</sup> Brona M Fullen<sup>1</sup> Tomás Ward<sup>6</sup>
- 8 Brian M Caulfield<sup>1,2</sup>
- 9 <sup>1</sup>School of Public Health, Physiotherapy and Sports Science, University College Dublin, Dublin, Ireland
- 10 <sup>2</sup>Insight SFI Research Centre for Data Analytics, Dublin, Ireland
- <sup>3</sup>School of Allied Health, University of Limerick, Limerick, Ireland
- 12 <sup>4</sup>Physical Activity for Health Research Cluster, University of Limerick, Limerick, Ireland
- 13 <sup>5</sup>Sports and Human Performance Centre, University of Limerick, Limerick, Ireland
- 14 <sup>6</sup>Ageing Research Centre, University of Limerick, Limerick, Ireland
- 15
- 16
- 17
- 18
- 19
- 20
- 21
- 22

- 24
- 25

## 26 Abstract

- 27 Objectives: To explore the content (subjective questions, objective tools and outcome measures) and
- 28 discuss the nature (qualitative elements and wider considerations) of the athlete pain assessment by
- 29 facilitating shared understandings of athlete and sports physiotherapists.
- 30 *Design;* Qualitative Research using a hermeneutic phenomenological approach.
- 31 *Methods:* We carried out focus groups comprising a deliberate criterion sample using a constructivist
- 32 perspective. We developed a topic guide and used reflexive thematic analysis. We developed codes,
- 33 candidate themes and finalised themes iteratively, and employed a critical friend to add depth to our
- 34 analysis. Our paper follows the consolidated criteria for reporting qualitative research (COREQ)
- 35 guidelines.
- 36 *Results*: We completed five focus groups comprising twelve athletes (five female, seven male) and
- 37 four sports physiotherapists (four male). Three final themes (and eight subthemes) were created; (i)
- 38 Measures, Scales and Dimensions (value and limitations of tools and scales, multidimensional
- 39 methods, making sense and interpreting), (ii) Connect, Listen and Learn (the pain interview and
- 40 athlete's story, forging the athlete-clinician connection), (iii) Lighthouse in the Storm: providing
- 41 direction for athletes in pain. (information overload and indecision, a beacon of direction; the role of
- 42 the physiotherapist, the burden of expectation; challenges for physiotherapists)

43 *Conclusion:* We described and explored the phenomena of pain assessment in sport including current

- 44 pain assessment strategies. Comprehensive multidimensional assessment methods that preserve the
- 45 athlete-clinician therapeutic relationship and facilitate optimal communication are priorities for future46 research and practice.
- 47

## 48 Keywords

49 'Pain Measurement', 'Musculoskeletal Pain', 'Athletic Injuries' 'Athletic Performance' 'Focus
50 Groups', 'Pain Management'.

51 Introduction

52	A comprehensive biopsychosocial pain assessment that includes affective (emotional), cognitive
53	(understandings and appraisals) and socioenvironmental (sport, home, work/school, social, cultural
54	and environmental) as well as the more frequently used neurophysiological (pain characteristics and
55	qualities) and biomechanical local and wider biomechanical considerations) aspects has been
56	proposed to capture the full extent of an athlete's pain experience. <sup>12</sup> Understanding the impact of
57	these aspects on an athlete's sport and wider life facilitates the planning and delivery of more
58	effective management strategies. <sup>3</sup> In a recent scoping review, we identified gaps in pain assessment
59	practice specifically around the affective, cognitive and socioenvironmental aspects of pain
60	assessment. <sup>4</sup> Contemporary models outline the impact of wider aspects such as stress, sports
61	environment, support networks and coping strategies on athlete pain experience and injury
62	prevention. <sup>56</sup> Clear and effective communication allows athletes to develop relationships with their
63	support network and to access coping strategies they may not be able to otherwise. This is in line with
64	contemporary research that highlights the importance of effective communication between all
65	members of the athlete support staff in injury prevention. <sup>7</sup> In this series we explore one of the key
66	relationships and communication opportunities in an athlete's pain journey, the athlete-
67	physiotherapist pain assessment. To date, little has been published exploring athlete pain assessment,
68	and to the best of our knowledge, this is the first study to combine both athlete and physiotherapist
69	experiences and perspectives. Our objectives were to explore the content (subjective questions,
70	objective tools and outcome measures) and discuss the nature (qualitative elements and wider
71	considerations) of an assessment for athletes with upper and lower limb pain
70	
72	

73

74 Methods

75 We conducted a qualitative study with mixed focus groups that combined athletes and sports

76 physiotherapists and followed the consolidated criteria for reporting qualitative research (COREQ)

77 guidelines.<sup>8</sup> Ethical permission was granted for our study by the UCD Human Research Ethics

78 Committee (LS-22-40-Purcell-Caulfield).

79 Positionality statement and team background.

80 We viewed perceptions of athlete upper and lower limb pain and pain assessment from a

81 constructivist perspective taking a pragmatic approach and drawing on the relevant knowledge from

82 elements of empirico-analytical, interpretive and critical research paradigms.<sup>9</sup> As the primary

83 interviewer I (CP) recognise that being a sports physiotherapist and PhD athlete pain researcher

84 influences the dynamic of discussions, I am unavoidably enmeshed, and I embrace this to understand

85 athlete and clinician upper and lower limb pain experiences with a reflexive approach. <sup>9</sup> <sup>10</sup>. GvO PhD

86 candidate and sports physiotherapist with seventeen years of experience acted as moderator for the

87 first two focus groups to ensure all voices were heard and took field notes of the setting and context

and IOC Athlete Pain domains discussed.<sup>1</sup> BC a Professor in physiotherapy with twenty years of

89 research experience acted as a neutral observer for the first session. CBW, Physiotherapist and PhD

90 researcher in the field of chronic conditions with experience in the conduct of focus groups, acted as a

91 critical friend for the qualitative analysis.

92 Participants

93 We recruited a deliberate criterion-based sample of: (i) athletes (of varying age, gender, sport, and 94 competition level) through university and local sports clubs and (ii) sports physiotherapists (with a 95 minimum of three years of postgraduate experience working with athletes as part of their weekly 96 caseload from a variety of sports and clinical settings) through the Irish Society of Chartered 97 Physiotherapists in Sports and Exercise Medicine group via email and other communication channels 98 and networks. All athletes had been assessed for pain in the upper or lower limb in the past year, and 99 all sports physiotherapists had assessed such patients also. To facilitate engagement we offered 100 participants their preference of face-to-face and online (zoom) focus group settings (which were run 101 separately). We used a reflexive sampling strategy with data collection and analysis following each 102 focus group informing the total sample size. We ceased sampling and recruitment when sufficient

103	depth of information on athlete pain experience and athlete-physiotherapist pain assessment
104	experience was gathered rather than seeking objective data saturation in line with our active
105	constructivist approach. <sup>11</sup>

106 Protocol

107	We sent participants a pre-participation questionnaire to capture demographic information including
108	their sports background and previous pain and injury history. We asked physiotherapists about their
109	experience working in sports, additional qualifications and any current or prior sports participation.
110	We developed a topic guide (Appendix A) using an established step-by-step approach; brainstorming,
111	ordering, timing and phrasing of questions, obtaining feedback from peers, revising and piloting. <sup>12</sup>
112	The topic guide moved from broad questions concerning athlete pain understandings and experiences
113	to reflections on current pain assessment practice before identifying priorities for an athlete upper and
114	lower limb pain assessment framework. We altered the sequencing of questions slightly in subsequent
115	focus groups in line with an iterative and reflexive approach. <sup>10</sup> We allocated two hours for the
116	sessions to ensure enough time for all components. We set ground rules establishing confidentiality,
117	equity and respect for diverse views and opinions before each group. We moderated the power
118	imbalance between physiotherapists and athletes by emphasising the importance of the athlete's voice
119	asking for athletes' opinions to be shared before clinicians. Where possible we ensured athletes and
120	physiotherapists who previously worked together were separated. Our initial successful pilot focus
121	group of two athletes was followed up with four focus groups combining athletes and physiotherapists
122	in line with methodological recommendations to facilitate interaction through dialogue and capture
123	various perspectives in a shared space. <sup>13</sup>

124 Analysis

We completed the transcription verbatim and transcripts were checked against the audio recordings for accuracy. The full, uncoded and anonymised set of transcripts has been published in an online data repository (10.17632/t47tw94mzd). We chose reflexive thematic analysis as it was congruent with both our data collection and epistemological position.<sup>10</sup> Following initial observations and notes CP

129	carried out initial coding of the entire transcripts (both semantic and latent). During the data analysis
130	process, we assigned athletes alphanumeric participant IDs beginning with the letter "A" and
131	physiotherapists alphanumeric IDs beginning with "P". Athletes and physiotherapists were talking
132	about and experiencing the same concepts so we merged the data for coding and analysis. Participant
133	IDs were known only to CP, the lead researcher. Once participant IDs were allocated and analysis was
134	complete all records of participant information were deleted ensuring anonymity Athlete and
135	physiotherapist data were merged for coding and analysis. Subsequent analysis was completed to
136	identify codes that were present in (i) athletes only, (ii) physiotherapists only and (iii) codes that were
137	present in both athletes and physiotherapists. One-third of the transcripts were given to CBW to code
138	independently and we discussed, compared and refined initial codes using a critical friend approach to
139	incorporate breadth and variation in experiences and perspectives. <sup>14</sup> We updated coding where
140	necessary, with similar codes being highlighted and grouped to form rough clusters of candidate
141	themes. The team reviewed candidate themes in the context of the research question with
142	consideration given to the data available to support each theme. We merged some themes and
143	adjusted others at this refinement stage. We developed an initial thematic map of the refined themes
144	before we applied titles and created a final thematic map. (Appendix B) In this paper, Part One of this
145	series, we report on data primarily from questions focused on athlete pain assessment experience.

# 146 **Results and Discussion**

## 147 Table 1 – Participant Demographics inserted here

148 Participant demographics are summarised in Table 1. All final themes exploring athlete pain

149 assessment included a mixture of codes from all three categories (i, ii and iii in the data analysis

section above). Figure 1 displays the finalised themes and codes. Figure 2 is a thematic map of the

151 themes and subthemes relevant to athlete pain assessment.

153	Figures 1 – Themes (Measures, Scales & Dimensions; Connect Listen & Learn; Lighthouse in
154	the Storm: providing direction for athletes in pain) and codes inserted here.
155	
156	
157	
158	Figure 2 – Themes & Subthemes (and thematic map) inserted here.
159	
160	
161	Theme 1. Measures Scales and Dimensions
101	Theme 1. Weasures scales and Dimensions
162	Theme 1 includes three subthemes; $1.1 - value$ and limitations of tools and scales, $1.2 - value = 1$
163	multidimensional methods, and 1.3 – making sense and interpreting. Despite positive advances in
164	identifying and managing sports-related pain the nebulous nature of pain experience proves
165	challenging when it comes to accurate and comprehensive assessment. <sup>3</sup> Participants in this study
166	contrasted the value of tangible measures and scales which add a level of objectivity to the subjective
167	experience of pain with the limitations of currently available tools and scales for assessing athlete
168	pain. Additionally, the need for wider biopsychosocial and multidimensional pain assessment
169	strategies is firmly established in the literature, something with which participants concurred but
170	rarely encountered. <sup>24</sup>
171	1.1 Value and limitations of tools and scales
172	Participants discussed aspects of a standard physiotherapy pain assessment when recalling previous
173	experiences, including observation of the athlete and measures of physical function such as range of
174	motion, strength and performance markers. Physiotherapists and athletes alike noted the importance
175	of pain provocation and localisation to identify the "athlete's pain" to validate the athlete's specific
176	pain experience which is promoted by contemporary pain standards. <sup>15</sup> Physiotherapists acknowledged

177	how criteria-based rehabilitation and pain management, guided by objective indicators can provide
178	clear goals for athletes and preferred this strategy to focusing on timelines which can be difficult to
179	predict. Additionally, athletes appreciated having tangible measures to both represent their pain and
180	gauge progress, a concept that is firmly established in sports-related injury and can also be applied to
181	the assessment of pain. <sup>16</sup>
182	"Mobility, and kind of, my rangestrength on both legs, that would have been tested, and then
102	Mobility, and kind of, my fungestrength on both legs, that would have been lested, and then
183	pinpointing the pain, physically." – A11
184	"I do a lot of like single leg hopping and stuff like that as I often say to a runner if you can't
185	single leg hop, you can't run, you kind of set your parameters early." – P01
186	" I appreciated that like there was an objective outcome (Physiotherapist) being able to see
187	if pain is actually affecting me. There was something that was tangibleI was quite happy
188	that meant he was going to take my pain serious(ly)." $-A08$
189	However, in cases where pain was more diffuse or difficult to pinpoint, the limitations of representing
190	pain in a clinical setting were a source of frustration for athletes. Additionally, some athletes
191	experienced negative consequences from pain provocation testing or repeatedly being asked about
192	symptoms, highlighting the need for the selective use of certain pain assessment tools. Choosing the
193	right time to assess pain response and ask about symptoms is an important aspect that has been
194	previously discussed by established pain clinician-researchers. <sup>17</sup>
195	"I couldn't tell where it was I couldn't point to it, I couldn't palpate it they couldn't locate
196	where it was which kind of frustrated me." – A03
4.07	
197	"When I single leg hopped I then had seven out of ten pain for the next two days when I could
198	have told them that 'this is going to be really sore'." – A03
199	The development of technology in sport science and medicine has facilitated additional means for
200	capturing data that can be helpful in the assessment of pain in athletes including wearable devices for

201	physical performance and physiologic data, as well as smartphones and applications for assisting with
202	subjective health and wellness monitoring. <sup>18</sup> Athletes reported familiarity with physiological markers
203	such as heart rate metrics however, effective use requires planning, implementation and reporting and
204	at times athletes felt overwhelmed with the amount of information.
205	"I'm like a real techy person like I'm always on Garmin and Whoop and Auras and all the
205	I m like a real lectry person like I m always on Garmin and whoop and Auras and all me
206	different thingsI went back to physios, went back to Doctors, because my resting heart rate
207	would have been normally you know low forties and then for a good two months, it was mid-
208	sixties." – A10
209	"Maybe it was a bad thing that I was keeping such a close eye on you know the data I was
210	collecting yes because I was probably forming some sort of psychological response."– A10

211 Questionnaires and pain diaries can be enlisted as a method to add a layer of objectivity to the retrospective subjective reporting of pain.<sup>19</sup> Athletes, describing the individual nature of preferences 212 213 for communicating pain, noted how written diaries allow pain to be reported at multiple time points 214 throughout the day addressing the limitations of the once-off point-in-time assessments. 215 Physiotherapists also noted that written methods add an opportunity for athlete reflection. Conversely, 216 the time taken to complete them was seen as burdensome. Athletes felt they were repeating what had 217 already been expressed through conversation, and physiotherapists acknowledged that they are often 218 not appropriately analysed and utilised, citing time restrictions, and instead placed higher value on 219 objective measures.

- 220 "...where you kind of pull out a sheet and describe the pain and it kind of gets the flow of
  221 thought going and you're better able to communicate it then to the physio." A11
- 222 "Sometimes there's a period of time where like pain diaries and you know getting patients to
  223 write down every day what the pain was and what they were doing." P01

224

" A pain diary .., that takes persistence that I didn't have." –A08

225

226	Various pain scales are used to gauge the severity of pain an athlete feels during the clinical encounter
227	including during pain provocation tests, at specific time points throughout the day, and following
228	certain activities. <sup>20</sup> The numerical pain rating scale (NPRS), or 0-10 pain scale, was most frequently
229	encountered by participants who found it may be effective for repeated use with an athlete particularly
230	when tracking large changes in pain over time. However, both athletes and physiotherapists advised
231	comparisons between athletes should not be made. The benefits (simplicity, ability to track large
232	changes in pain in an athlete and widespread use) and drawbacks (once-off measure not representing
233	the 24-hour pain experience, floor/ceiling effects, subjective interpretation of scale) of the NPRS
234	described by participants are closely aligned with established pain measurement literature. <sup>20</sup>
235	"I often find with the 0-to-10 scale, someone can say a 5, doesn't really mean a whole lot. If
236	someone says a 9, it probably does, but if someone says a 3 or 4 that could be very different
237	to someone else's 3 or 4, ., I think it certainly gives me an insight into just that person, and if
238	your pain goes from a 6 to a 2, I know that that's an improvement for you." – P04
239	"So usually I get asked to describe it from nought to ten but I don't really get the opportunity
240	to describe the twenty-four-hour cycle of the pain, which I think is probably something maybe
241	more relevant" – A08
242	Athletes often struggled to represent their pain as a number and preferred descriptions that they could
243	attribute greater meaning to. Physiotherapists also used alternative pain scales offering different
244	means of measuring and interpreting pain severity including the traffic light system which indicates
245	when athletes must stop activities (red), proceed with caution (amber) or continue unabated (green),

an option that has been adopted widely in managing tendon pain.<sup>21</sup> Grading pain as mild, moderate or
severe was another option participants encountered.

248 "I find it very hard to say nought to ten so she would say mild, moderate or severe on the
249 pain scale like something that took it away from me giving it a number." – A08

250

#### 251 1.2 Multidimensional methods

252	Athletes emphasised the importance of accurately representing the psychological/emotional aspects
253	(e.g. feelings and emotions related to pain and sport), wider biological and lifestyle factors (e.g. stress,
254	sleep and nutrition, age and time of a female athlete's menstrual cycle), and environmental factors
255	(e.g. pain culture within the sport, time of the competitive season, weather and playing conditions).
256	Athletes highlighted the profound impact these aspects have on pain perception, yet despite best
257	practice guidance, were rarely encountered. <sup>24</sup> Physiotherapists, acknowledging that their inclusion is
258	best practice, shared that some formal assessments of psychological and emotional aspects can be
259	lengthy and interrupt the flow of assessment in time-pressured sports settings where athletes may not
260	appreciate them. Instead, physiotherapists described how these aspects tend to be addressed more
261	informally as part of the pain interview. Techniques such as motivational interviewing and
262	psychologically informed practice are becoming standard practice for physiotherapists in the
263	general population and likely inform the assessment process for physiotherapists working in
264	sports also. <sup>22</sup>
265	It is worth highlighting how athletes in this study felt these aspects were often ignored and so
266	there may be a case for explicitly discussing these wider aspects to ensure athlete's pain
267	experience is validated. "I know personally if my cortisol levels are higher, so if I'm stressed or
268	
	lacking sleep that I nearly feel pain more and as a woman actually at different parts of your cycle." $-$
269	lacking sleep that I nearly feel pain more and as a woman actually at different parts of your cycle." – A08
	A08
269 270	
	A08
270	A08 "I think people probably didn't ask enough about the mental effects of injury until you are

274 1.3 Making sense and interpreting

275	Prior research has noted how physiotherapists can sometimes feel underequipped when assessing
276	pain, particularly with more complex and chronic presentations which has led to the recent
277	publication of pain education curricula at undergraduate and postgraduate levels by the European Pain
278	Federation. <sup>22 23</sup> Drawing on their experience of prior pain assessments, athletes highlighted the need to
279	go beyond the available pain scales and search for better ways to describe and represent pain
280	intensity. Physiotherapists also acknowledged how in their experience objective findings must be
281	correlated with athletes' subjective reports of pain to complete a comprehensive pain assessment that
282	is in line with best practice guidance and the recent pain education curricula. <sup>2 23</sup>
283	"Instead of like tell me what your pain is from nought to ten it's like tell me how it impacted
284	your ability to train, your ability to race to live a normal life." – A08
285	"The outcome measures like handheld dynamometry and force plates you're trying to
286	correlate that with their own feedback on pain." - P01
287	
20,	
200	

# 288 Theme 2. Connect, Listen & Learn

289	Theme 2 includes two subthemes; 2.1 – the pain interview and athlete's story and 2.2 – forging the
290	athlete-clinician connection. Every athlete has their own unique "pain story" and effectively
291	facilitating an athlete to describe the meaning their pain experiences holds for them is a cornerstone of
292	pain assessment. <sup>17</sup> This aspect of assessment was seen by athletes and physiotherapists as an
293	opportunity to develop a rapport and relationship with characteristics such as trust, authenticity and
294	empathy woven into the process. A well-conducted pain interview allowed athletes to feel listened to,
295	understood and validated, as prioritised in pain assessment guidelines. <sup>15</sup> In contrast, assessments in
296	sports settings are often time-pressured with establishing injury diagnosis being prioritised meaning
297	comprehensive pain assessment and optimal management cannot be achieved. <sup>24</sup>

## 298 2.1 The pain interview and athlete's story.

299	The pain interview allows the athlete and physiotherapist to explore the sensory and emotional aspects
300	of pain and their wider impact. <sup>2</sup> Athletes discussed being asked about aggravating and easing factors,
301	severity, irritability and nature of the pain and to describe it using various adjectives. The onset,
302	duration and preceding history of the pain experience were commonly explored. Athletes and
303	physiotherapists emphasized how the pain interview is an interactive process that is enhanced by the
304	physiotherapist exploring the context and history behind an athlete's pain experience. Athletes
305	gathered pain and injury experiences from their support network and teammates adding them to their
306	interpretations. Physiotherapists used the pain interview to guide the generation of hypotheses and the
307	selection of objective tests and measures.
308	
309	"Because everyone has pain, no one goes through life without pain, and then it's individual to
310	that person so maybe help give them a bit of context to their own pain; this feels similar to
311	what I had before, to what this person told me they had, or " $-P04$
312	
313	"If we don't have an idea before they're on the treatment table, of two or three things that
314	might be going on here well then we either haven't asked the right question or we haven't
314 315	might be going on here well then we either haven't asked the right question or we haven't listened to them." –P01
315	listened to them." –P01
315 316	listened to them." –P01 Open-ended discussions allowed the athlete to go beyond the sensory or physical manifestations of
315 316 317	listened to them." –P01 Open-ended discussions allowed the athlete to go beyond the sensory or physical manifestations of pain and begin to explore the emotional and multidimensional aspects. Open-ended questions aided
315 316 317 318	listened to them." –P01 Open-ended discussions allowed the athlete to go beyond the sensory or physical manifestations of pain and begin to explore the emotional and multidimensional aspects. Open-ended questions aided the clinician in gathering the necessary information needed to develop accurate hypotheses and
<ul> <li>315</li> <li>316</li> <li>317</li> <li>318</li> <li>319</li> </ul>	listened to them." –P01 Open-ended discussions allowed the athlete to go beyond the sensory or physical manifestations of pain and begin to explore the emotional and multidimensional aspects. Open-ended questions aided the clinician in gathering the necessary information needed to develop accurate hypotheses and diagnoses in line with research findings of question styles used in other pain cohorts. <sup>25</sup> Conversely
<ul> <li>315</li> <li>316</li> <li>317</li> <li>318</li> <li>319</li> <li>320</li> <li>321</li> </ul>	listened to them." –P01 Open-ended discussions allowed the athlete to go beyond the sensory or physical manifestations of pain and begin to explore the emotional and multidimensional aspects. Open-ended questions aided the clinician in gathering the necessary information needed to develop accurate hypotheses and diagnoses in line with research findings of question styles used in other pain cohorts. <sup>25</sup> Conversely participants found the judicious use of closed questions were helpful to focus on specific aspects of the pain experience.
<ul> <li>315</li> <li>316</li> <li>317</li> <li>318</li> <li>319</li> <li>320</li> <li>321</li> <li>322</li> </ul>	listened to them." –P01 Open-ended discussions allowed the athlete to go beyond the sensory or physical manifestations of pain and begin to explore the emotional and multidimensional aspects. Open-ended questions aided the clinician in gathering the necessary information needed to develop accurate hypotheses and diagnoses in line with research findings of question styles used in other pain cohorts. <sup>25</sup> Conversely participants found the judicious use of closed questions were helpful to focus on specific aspects of the pain experience. <i>"Just letting someone talk to me about what their pain is, you learn a bit about the physical</i>
<ul> <li>315</li> <li>316</li> <li>317</li> <li>318</li> <li>319</li> <li>320</li> <li>321</li> <li>322</li> <li>323</li> </ul>	listened to them." –P01 Open-ended discussions allowed the athlete to go beyond the sensory or physical manifestations of pain and begin to explore the emotional and multidimensional aspects. Open-ended questions aided the clinician in gathering the necessary information needed to develop accurate hypotheses and diagnoses in line with research findings of question styles used in other pain cohorts. <sup>25</sup> Conversely participants found the judicious use of closed questions were helpful to focus on specific aspects of the pain experience. <i>"Just letting someone talk to me about what their pain is, you learn a bit about the physical side of it but then, you know, what does their pain means to them the emotion side of it and</i>
<ul> <li>315</li> <li>316</li> <li>317</li> <li>318</li> <li>319</li> <li>320</li> <li>321</li> <li>322</li> </ul>	listened to them." –P01 Open-ended discussions allowed the athlete to go beyond the sensory or physical manifestations of pain and begin to explore the emotional and multidimensional aspects. Open-ended questions aided the clinician in gathering the necessary information needed to develop accurate hypotheses and diagnoses in line with research findings of question styles used in other pain cohorts. <sup>25</sup> Conversely participants found the judicious use of closed questions were helpful to focus on specific aspects of the pain experience. <i>"Just letting someone talk to me about what their pain is, you learn a bit about the physical</i>

#### 326

### 327 2.2 Forging the athlete-clinician connection

328	Athletes valued having an opportunity to give their unique and full perspective which lay the
329	foundation for a strong relationship with their physiotherapist. Listening to an athlete with empathy
330	provides validation and reassurance that they are being heard and understood enabling effective
331	therapeutic alliance and an effective working relationship. <sup>15</sup> Participants shared how truly
332	understanding an athlete's pain experience requires an investment of time and energy.
333	"I think it really matters how you talk to someone about their own pain you know if they think
334	that it's really important to them, it's really important." – A03
335	"This is the first time someone's actually listened to what's been going on and like. I think
336	you tend to get a little more insight into their pain." – P01
337	Athletes and physiotherapists alike stressed the importance of seeing the athlete as a whole person,
338	prioritising human interaction and connection and understanding their emotions, motivations and
339	behaviours. Trust plays an integral role in fostering the athlete-physiotherapist relationship and an
340	athlete's confidence in the diagnosis, pain explanation and prognosis they have received. <sup>26</sup> The
341	ambiguous nature of pain and the pressure to decide on whether or not to play and/or train through
342	pain in high-stakes sports settings can create barriers around forming strong relationships. This may
343	be due to sports physiotherapists' disclosure obligations to the management team or due to the
344	unwillingness of athletes to disclose the full extent of their pain. The athlete pain assessment was
345	described as a delicate balance between capturing sufficient objective data to structure the assessment
346	and management and dedicating time to nurture relationships and forge connections.
347	"I think it's all just about understanding people really and then obviously you have to have
348	the rationale to back up what you're going to do etc" – P02

349	'There's a balance I suppose in terms of seeing people as a number on a sheet and also as a
350	human being. Sometimes with outcome measures. It ends up where people just don't be seen
351	at all as a person." – P03
352	Both athletes and physiotherapists being open to different methods of communication, assessment and
353	management is an important aspect previously highlighted in the literature that participants resonated
354	with and felt this helped achieve an effectively balanced and individualised assessment. <sup>27</sup>
355	"Understanding how people communicate is good because some people are, you know, would
356	be more comfortable writing, some people are comfortable with verbal, some people might be
357	more comfortable showing, you know" – P04
358	'In an ideal world it's like every patient gets a very individual service I suppose the person,
359	their previous experiences, you know their goals, their objectives this session like you know
360	so then you can (use) different parts of you know assessment tools and then you can go
361	dictate your treatments." – P03
362	
363	Theme 3. Lighthouse In The Storm: providing direction for athletes in pain.

364	Theme 3 includes three subthemes; $3.1 - information$ overload and indecision, $3.2 - a$ beacon of
365	direction – the role of the physiotherapist and 3.3 – the burden of expectation – challenges for
366	physiotherapists. Understanding and making sense of pain can be challenging for athletes. They found
367	that the interaction with a physiotherapist helped them make informed decisions relating to their pain.
368	The role of providing clarity and direction for athletes is burdensome. <sup>28</sup> Time demands, high
369	expectations and work environment difficulties can be likened to the solitary and challenging role of
370	the lighthouse keeper. Research has highlighted how physiotherapists can sometimes feel challenged
371	in particular when managing chronic pain. <sup>22</sup>

372	Whilst it is important to seek support from other members of the interdisciplinary team when
373	appropriate, physiotherapists are core members of the pain team with expertise in exercise
374	prescription and psychologically informed care who are optimally positioned to guide the pain
375	management journey for athletes.

376

377 3.1 Information overload and indecision

378 Athletes described their frustration to accurately represent their pain during the assessment process.

379 Additionally, addressing the potential for pain hypervigilance, athletes noted that too much attention

amplified pain experiences and ruminating thoughts intruded. In line with previous findings, athletes

and physiotherapists noted the assessment of pain can be further complicated by cognitive overload

through an abundance of information gleaned from social media, support networks and various

383 clinicians that can leave an athlete feeling confused and frozen in indecision.<sup>29</sup>

384	"You kind of have that feeling of, you know, is that pain or is that, you know, your mind,
385	because you're overthinking when you're coming backthat's something that I definitely
386	struggle with." – A12

"Like Instagram and people influencing ... I was changing exercises every single day trying to
solve my pains and everything .. the stress and the thought process and then doubting other
therapists was another huge thing so like ..there's a lot of therapists that clash and it just
doesn't help at all." – A07

391

## 392 3.2 A beacon of direction – the role of the physiotherapist

393 Athletes highlighted how a clear explanation of their pain presentation provides clarity and

reassurance helping them to accept their current situation and begin to plan their next steps. The pain

assessment is an opportunity to educate athletes about the causes and contributors to their pain

perception which can have a positive effect on pain experience and management and sports
 performance.<sup>35</sup>

398 "I know exactly what it is, and I nearly come to terms with it an awful lot quicker whereas if it's an
399 injury that I'm not sure what it is sometimes I feel like my interpretation of that is worse. I feel like my
400 education around it has a huge impact so therefore that knowledge aspect is a drawback if I'm not
401 asked about it". – A08

402 "As a kind of full-circle to the person .. "this is what the pain is" or "this is what I think it is
403 and this is why I think it is" and "this is what we're going to do about it" and then if you understand
404 the first two then the third becomes a lot easier for the person to actually continue on because they
405 understand, you know" – P04

406

#### 407 3.3 The burden of expectation – challenges for physiotherapists

408 Physiotherapists acknowledged the challenging nature of assessing and understanding pain and the

409 difficulty of choosing the appropriate pain assessment tools and measures. During the clinical

410 reasoning process, physiotherapists must be mindful of their communication strategy with athletes.

411 With due regard to the "information overload" described by athletes, physiotherapists highlighted

412 how they were conscious not to cause further confusion in the pain assessment process, which can be

413 a challenge.

414 "Sometimes you come away from it and you wanted, why didn't I do that, why did I do this,
415 we should assess this, I didn't actually. You know, it can be hard." – P03

416 Striking the balance between assessment tools and diagnosis is a fine art, when not satisfied with the 417 pain explanation, diagnosis or prognosis provided by one clinician, athletes may seek additional 418 assessment, something clinicians were acutely aware of. Taking a health literacy-sensitive approach 419 is essential to ensure patients can be actively involved in the decision-making about their own

420	care. Health literacy impacts a variety of health outcomes in patients with chronic pain and
421	should also be prioritised with athlete cohorts to ensure optimal management. <sup>30</sup>
422	"All I can remember is I can't run for six weeks so that's not going to happen so I'll go to
423	somebody else and find the answer I want" – P01
424	
425	Physiotherapists also described the challenges of completing pain assessments pitch side or in other
426	sports settings with conditions often less than optimal to conduct a thorough assessment. The timing
427	of the assessment is a key consideration with early and repeated assessments recommended in
428	musculoskeletal physiotherapy standards of practice. <sup>30</sup> This gives a clearer and more comprehensive
429	picture of pain. In contrast to these standards, the pain assessment practice described by athletes was
430	challenged by the lack of time available in both private practice and sports physiotherapy setting.
431	Additionally, the pressure to return to performance and minimise time out of sport was highlighted, an
432	aspect that has been previously discussed by sports physiotherapists. <sup>28</sup> Physiotherapists acknowledged
433	the difficulties of completing a thorough assessment and providing a diagnosis from the initial
434	assessment.
435	"Like if you're working with an athlete day-to-day then it's a lot easier to gauge pain versus
436	if I have someone that comes in off the street into the clinic that I've never met before, and you don't
437	know their tendencies or you don't know their history." – A12
438	"I think it's like, putting the pressure on yourself to know exactly what's wrong with someone
439	the first time you see them is unrealistic" –P04
440	
441	
442	
443	Conclusion

444

445	We described and explored the phenomena of pain assessment in sport. Athletes and physiotherapists
446	described and critiqued the routine methods and measures used. We highlighted the value of the pain
447	interview and athlete's story and we discussed how combining objective findings with the athlete's
448	pain experience requires consideration and skill. Athletes shared their desire for direction in
449	understanding and managing pain and we highlighted the challenges this poses, particularly for
450	physiotherapists. Whilst every effort was made to collect experiences from a diverse range of athletes
451	and physiotherapists and variety was achieved in sport, competition level and practice setting the
452	experiences gathered from these focus groups may not apply to all athlete pain assessment settings.
453	Notably, participants were all recruited from Ireland and whilst some of the female athletes also had a
454	physiotherapy background, no female sports physiotherapists were available to participate.
455	Better, more comprehensive and multidimensional means to describe and assess pain are priorities for
456	research and practice. Additionally, improved communication strategies that facilitate more timely
457	and relevant pain information whilst preserving an effective athlete-physiotherapist relationship are
458	needed. Priorities and directions for pain assessment will be explored further in Part Two.
459	
460	
461	
462	
463	
464	
465	
466	

468

## 469 Practical Implications

470	-	Objective assessment tools offer value in supporting the subjective nature of pain
471		experience and as indicators of progress.
472	-	Some commonly used objective tools and scales have their limitations when it
473		comes to comprehensively assessing pain. The overuse of objective measures that
474		may not be relevant or helpful should be avoided.
475	-	Multidimensional psychosocial assessment tools are underused and
476		Physiotherapists should consider integrating them into their athlete pain assessment
477		practice.
478	-	Physiotherapists must place a high value on a well-conducted pain interview to (i)
479		facilitate the athlete to tell their pain story, (ii) educate the athlete regarding their
480		pain and (iii) as an opportunity to develop the therapeutic relationship.
481	-	Physiotherapists must include multidimensional pain assessment measures and take
482		an individualised approach when interpreting pain assessment findings.
483		
484		
485		
486		
487		
488		
489		
490		

491	
492	References
493	
494	1. Hainline B, Derman W, Vernec A, et al. International Olympic Committee consensus statement on
495	pain management in elite athletes. Br J Sports Med 2017;51(17):1245-58. doi:
496	10.1136/bjsports-2017-097884 [published Online First: 2017/08/23]
497	2. Hainline B, Turner JA, Caneiro JP, et al. Pain in elite athletes-neurophysiological, biomechanical
498	and psychosocial considerations: a narrative review. Br J Sports Med 2017;51(17):1259-64.
499	doi: 10.1136/bjsports-2017-097890 [published Online First: 2017/08/23]
500	3. Hoegh M, Stanton T, George S, et al. Infographic. Pain or injury? Why differentiation
501	matters in exercise and sports medicine. British Journal of Sports Medicine 2022;56(5):299-
502	300. doi: 10.1136/bjsports-2021-104633
503	4. Purcell C, Duignan C, Fullen BM, et al. Comprehensive assessment and classification of upper and
504	lower limb pain in athletes: a scoping review. British Journal of Sports Medicine
505	2023:bjsports-2022-106380. doi: 10.1136/bjsports-2022-106380
506	5. Wouw Avd. Advocating a holistic approach for sport injury prevention and rehabilitation. British
507	Journal of Sports Medicine 2023;57(14):895-96. doi: 10.1136/bjsports-2022-105695
508	6. Titze C, Fett D, Trompeter K, et al. Psychosocial subgroups in high-performance athletes with low
509	back pain: eustress-endurance is most frequent, distress-endurance most problematic!
510	Scand J Pain 2021;21(1):59-69. doi: 10.1515/sjpain-2020-0053 [published Online First:
511	2020/09/07]
512	7. Tabben M, Verhagen E, Warsen M, et al. Obstacles and opportunities for injury prevention in
513	professional football in Qatar: exploring the implementation reality. BMJ Open Sport & amp;
514	<i>Exercise Medicine</i> 2023;9(1):e001370. doi: 10.1136/bmjsem-2022-001370

515	8. Tong A, Sainsbury P, Craig J. Consolidated criteria for reporting qualitative research (COREQ): a 32-
516	item checklist for interviews and focus groups. International Journal for Quality in Health
517	<i>Care</i> 2007;19(6):349-57. doi: 10.1093/intqhc/mzm042
518	9. Korstjens I, Moser A. Series: Practical guidance to qualitative research. Part 2: Context, research
519	questions and designs. European Journal of General Practice 2017;23(1):274-79. doi:
520	10.1080/13814788.2017.1375090
521	10. Braun V, Clarke V. Reflecting on reflexive thematic analysis. Qualitative Research in Sport,
522	Exercise and Health 2019;11(4):589-97. doi: 10.1080/2159676x.2019.1628806
523	
524	11. Braun V, Clarke V. To saturate or not to saturate? Questioning data saturation as a useful
525	concept for thematic analysis and sample-size rationales. Qualitative Research in Sport,
526	Exercise and Health 2021;13(2):201-16. doi: 10.1080/2159676x.2019.1704846
527	12. Kallio H, Pietilä AM, Johnson M, et al. Systematic methodological review: developing a
528	framework for a qualitative semi-structured interview guide. J Adv Nurs 2016;72(12):2954-
529	65. doi: 10.1111/jan.13031 [published Online First: 2016/05/26]
530	13. Tausch AP, Menold N. Methodological Aspects of Focus Groups in Health Research. Global
531	Qualitative Nursing Research 2016;3(0):233339361663046. doi:
532	10.1177/2333393616630466
533	14. Smith B, McGannon KR. Developing rigor in qualitative research: problems and opportunities
534	within sport and exercise psychology. International Review of Sport and Exercise Psychology
535	2018;11(1):101-21. doi: 10.1080/1750984x.2017.1317357
536	15. Raja SN, Carr DB, Cohen M, et al. The revised International Association for the Study of Pain
537	definition of pain: concepts, challenges, and compromises. Pain 2020;161(9):1976-82. doi:
538	10.1097/j.pain.0000000000001939 [published Online First: 2020/07/23]

- 539 16 Mendiguchia J, Martinez-Ruiz E, Edouard P, et al. A Multifactorial, Criteria-based Progressive
- 540 Algorithm for Hamstring Injury Treatment. *Med Sci Sports Exerc* 2017;49(7):1482-92. doi:
- 541 10.1249/MSS.00000000001241 [published Online First: 2017/03/10]
- 542 17 Wilson D, Williams M, Butler D. Language and the pain experience. Physiother Res Int
- 543 2009;14(1):56-65. doi: 10.1002/pri.424 [published Online First: 2008/11/15]
- 544 18 Seçkin AÇ, Ateş B, Seçkin M. Review on Wearable Technology in Sports: Concepts, Challenges and
- 545 Opportunities. *Applied Sciences* 2023;13(18):10399.
- 546 19. Haase I. Accuracy of retrospective pain measurement in patients with chronic pain. Med Int
- 547 (Lond) 2023;3(4):35. doi: 10.3892/mi.2023.95 [published Online First: 2023/07/14]
- 548 20. Correll DJ. Chapter 22 The Measurement of Pain: Objectifying the Subjective. In: Waldman SD,

549 ed. Pain Management (Second Edition). Philadelphia: W.B. Saunders 2011:191-201.

- 550 21. Silbernagel KG, Thomeé R, Eriksson BI, et al. Continued sports activity, using a pain-monitoring
- 551 model, during rehabilitation in patients with Achilles tendinopathy: a randomized controlled
- 552 study. Am J Sports Med 2007;35(6):897-906. doi: 10.1177/0363546506298279 [published
- 553 Online First: 2007/02/20]
- 554 22. Cowell I, McGregor A, O'Sullivan P, et al. Physiotherapists' Approaches to Patients' Concerns in
- 555 Back Pain Consultations Following a Psychologically Informed Training Program. *Qualitative*
- 556 Health Research 2021;31(13):2486-501. doi: 10.1177/10497323211037651
- 557 23. European Pain Federation (EFIC). Core Pain Curriculum for Bachelor/ Pre Registration

558 Physiotherapy Programmes. 2023. Available online at:


- 559 https://europeanpainfederation.eu/education/pain-curricula/ Last Accessed 22.02.2024
- 560 24. Thorborg K, Rathleff MS, Petersen P, et al. Prevalence and severity of hip and groin pain in sub-
- 561 elite male football: a cross-sectional cohort study of 695 players. Scand J Med Sci Sports
- 562 2017;27(1):107-14. doi: 10.1111/sms.12623 [published Online First: 2015/12/09]

563 25. McDonald DD, M S, Rose L, et al. The effect of pain question phrasing on older ac	dult pa	pa	: r	: 1						5	5	t	t	t	t	t	t	t	t	t	t	t	t	t	t	t	t	t	t	t	t	t	t	۵	t	t	۵	5					۵	t	t	t	t	t	t	İt	ľ	ŀ	1	ı	J	υ	ι	ŀ	ł	С	1	а	õ	•	r	1	2	e		b	C	1	С	(		ſ	r	r	r	r	۱r	)	С	С	¢		ζ	ę	18	r	i I	i	s	1	а	ē	r	r	۱	h	ł	)	Э	c	1		ſ	r	D	0	i	t	1	s	2	e	16	u	C	(	۱	n	iı	i	а	)á	p	Ξ,	۰f	0	(	t	с	2	e	f	f	e	e	٤	e	ie	ſ	h	٢	I
---	---------	----	-----	-----	--	--	--	--	--	---	---	---	---	---	---	---	---	---	---	---	---	---	---	---	---	---	---	---	---	---	---	---	---	---	---	---	---	---	--	--	--	--	---	---	---	---	---	---	---	----	---	---	---	---	---	---	---	---	---	---	---	---	---	---	---	---	---	---	--	---	---	---	---	---	--	---	---	---	---	---	----	---	---	---	---	--	---	---	----	---	-----	---	---	---	---	---	---	---	---	---	---	---	---	---	---	--	---	---	---	---	---	---	---	---	---	---	----	---	---	---	---	---	----	---	---	----	---	----	----	---	---	---	---	---	---	---	---	---	---	---	---	----	---	---	---	---

- 564 information. J Pain Symptom Manage 2009;37(6):1050-60. doi:
- 565 10.1016/j.jpainsymman.2008.06.008
- 566 26. David S, Hitchcock J. Understanding Patient Trust in the Athletic Setting through Interviews.
- 567 Internet Journal of Allied Health Sciences and Practice 2018 doi: 10.46743/1540-
- 568 580x/2018.1683
- 569 27. UK NGC. Evidence review for communication between healthcare professionals and people with
- 570 chronic pain (chronic primary pain and chronic secondary pain): Chronic pain (primary and
- 571 secondary) in over 16s: assessment of all chronic pain and management of chronic primary
- 572 pain: Evidence review B. . London National Institute for Health and Care Excellence (NICE)
- 573 2021.
- 574 28. Morgan N. Practical tips for a future in sports physiotherapy: Association of Chartered
- 575 Physiotherapists in Sport and Exercise Medicine blog series. In: Medicine BJoS, ed.: BMJ,
  576 2023.
- 577 29. Gould D, Nalepa J, Mignano M. Coaching Generation Z Athletes. *Journal of Applied Sport* 578 *Psychology* 2020;32(1):104-20. doi: 10.1080/10413200.2019.1581856
- 30. Mackey LM, Blake C, Casey MB, et al. The impact of health literacy on health outcomes in
  individuals with chronic pain: a cross-sectional study. *Physiotherapy* 2019(1873-1465
- 581 (Electronic)) doi: 10.1016/j.physio.2018.11.006. [published Online First: 2018]
- 582 31. Bishop A, Blackburn, J., Hallam, F., McComiskie, E., Rankin, G. Musculoskeletal
- 583 physiotherapy service standards; The delivery of musculoskeletal (MSK) physiotherapy
- 584 services in the UK for adults of 16 years and over. In: Physiotherapy TCSo, ed. London 2021.
- 585
- 586

## 588 Table 1 – Participant Demographics

PARTICIPANTS	N	FEMALE	MALE	Sport (N)	COMPETITION LEVEL	Physiotherapy Background (N)	ATHLETE Backgrou nd
ATHLETES	12	5	7	Athletics (5) Tag Ruby (1) Field Hockey (1) Soccer (2), Cycling (1) Mixed Martial Arts (1) Gaelic Football & Basketball (1)	Professional/Inter national (1) Semi- Professional (2) Elite Amateur (9)	Yes (5) No (7)	NA
PHYSIOTHERAPIS TS	4	-	4	Athletics (1), Rugby (1), Gaelic Football & Hurling (2), Mixed Sports in Private Practice (3)	Professional/Inter national (2) Mixed Competition level in Private Practice (3)	NA	Current Athletes (2) Retired Athletes (2)



597


598

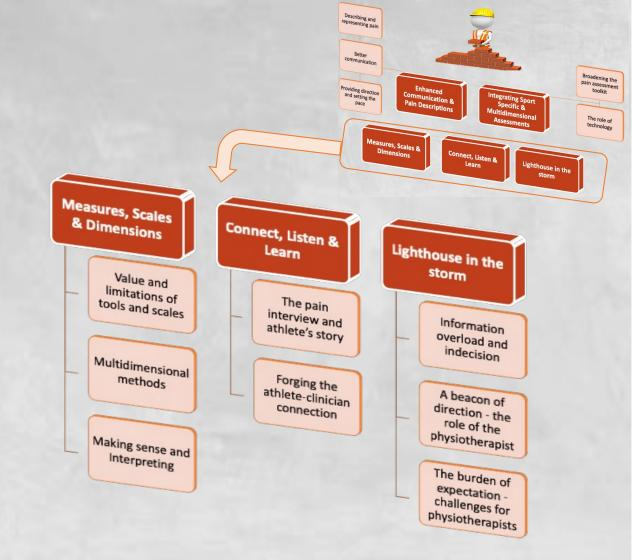
599	Figure	Captions
-----	--------	----------

- 600 Figure 1. Themes (Measures, Scales and Dimensions; Connect, Listen and Learn; Lighthouse in
- 601 the Storm: providing direction for athletes in pain) and codes. Dark shading indicates codes
- 602 that were present in athletes and physiotherapists. Light shading indicates codes that were present in
- athletes only, No shading indicates codes that were present in physiotherapists only

604

Figure 2. Athlete pain assessment experience themes and subthemes. The themes for each part of this series represent a row in the priorities for the pain assessment pyramid, this paper presents the bottom or foundation row of the pyramid. This comprises the three themes that describe the "athlete pain assessment" experience alongside the constituent subthemes. In the top row, the "priorities and directions for athlete pain assessment" themes and subthemes will be presented in Part Two and will therefore build on the themes from this paper.





PARTICIPANTS	Ν	FEMALE	MALE	SPORT (N)	COMPETITION	PHYSIOTHERAPY	ATHLETE
	11				LEVEL	BACKGROUND (N)	BACKGROUND
ATHLETES	12	5	7	Athletics (5) Tag Ruby (1) Field Hockey (1) Soccer (2), Cycling (1) Mixed Martial Arts (1) Gaelic Football & Basketball (1)	Professional/International (1) Semi-Professional (2) Elite Amateur (9)	Yes (5) No (7)	NA
PHYSIOTHERAPISTS	4	-	4	Athletics (1), Rugby (1), Gaelic Football & Hurling (2), Mixed Sports in Private Practice (3)	Professional/International (2) Mixed Competition level in Private Practice (3)	NA	Current Athletes (2) Retired Athletes (2)